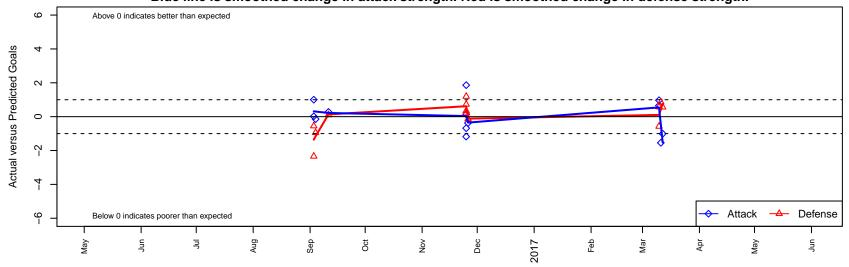
Davis Legacy Red B01

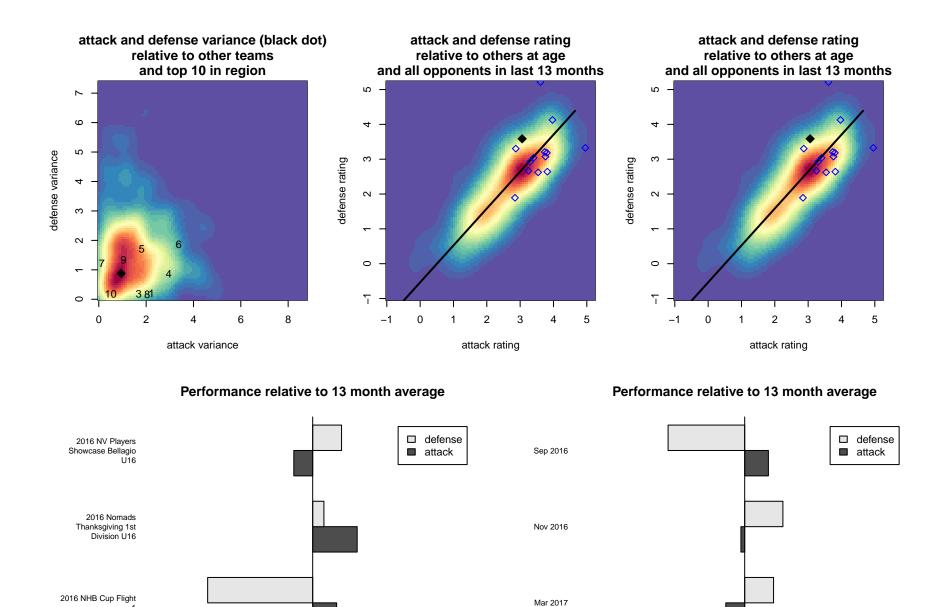
Davis, CAN B01 total strength=1759 attack=21.32 defense=36.12 fall league = NorCal NPL 01 NPL 1 East alt names used: LEGACY 02/01 RED LEGACY 02/01 RED Davis Legacy 01 Red DAVIS LEGACY 01 RED (CAN) DAVIS LEGACY 01 RED Venues played: 2016 NHB Cup Flight 1 2016 NorCal NPL 01 NPL 1 East 2016 LV Thanksgiving Classic LVTC U16 Gold 2016 Nomads Thanksgiving 1st Division U16 2016 NV Players Showcase Bellagio U16

Davis Legacy Red B01

Dots are actual minus expected GF (blue circles) and GA (red triangles).

Blue line is smoothed change in attack strength. Red is smoothed change in defense strength.





 $^{\circ}$

7

ī

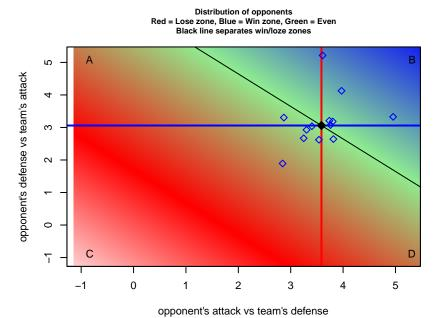
average number of goals per game relative to expected

0

7

average number of goals per game relative to expected

0



olot. A=Neither has attack advantage, B=Opponent has both attack and defense advantage, C=Opponent has both attack and defense disadvantage, D=Both have

date	home		away		venue	pred.home	pred.away
2017-03-12	Strikers FC SB Black B01	1	Davis Legacy Red B01	0	2016 NV Players Showcase Bellagio U16	1.56	1.01
2017-03-11	Davis Legacy Red B01	0	Rebels Elite B01	0	2016 NV Players Showcase Bellagio U16	1.54	0.85
2017-03-10	Davis Legacy Red B01	4	IE Surf B01	0	2016 NV Players Showcase Bellagio U16	3.34	0.57
2017-03-10	Honolulu Bulls Academy B01	2	Davis Legacy Red B01	2	2016 NV Players Showcase Bellagio U16	1.42	1.03
2016-11-26	Strikers FC Irvine B01	2	Davis Legacy Red B01	0	2016 Nomads Thanksgiving 1st Division U1	1.86	0.37
2016–11–25	Escondido SC Heat Blue B01	0	Davis Legacy Red B01	1	2016 LV Thanksgiving Classic LVTC U16 Go	1.19	1.68
2016–11–25	Anaheim FC Red B01	0	Davis Legacy Red B01	0	2016 LV Thanksgiving Classic LVTC U16 Go	0.73	1.18
2016-11-25	Davis Legacy Red B01	2	MPC Elite B01	1	2016 Nomads Thanksgiving 1st Division U1	0.14	1.21
2016-11-25	FC Dallas Premier B01	4	Davis Legacy Red B01	1	2016 Nomads Thanksgiving 1st Division U1	4.34	0.86
2016-09-11	San Juan SC Lightning Blue B01	1	Davis Legacy Red B01	2	2016 NorCal NPL 01 NPL 1 East	1.11	1.72
2016-09-04	Davis Legacy Red B01	1	Pateadores IER B01	2	2016 NHB Cup Flight 1	1.14	1.05
2016-09-03	La Esperanza B01	2	Davis Legacy Red B01	1	2016 NHB Cup Flight 1	1.45	0.98
2016-09-03	FC Golden State Black B01	3	Davis Legacy Red B01	2	2016 NHB Cup Flight 1	0.66	1.00